

#### History

• 64-year-old Caucasian man with no past medical history went to the swimming pool for a break after a jog around the running track.

## **Story from the Rescuer** Mr Seng Chiau Teck

### AED

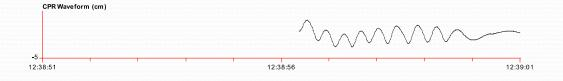


#### Resuscitator



# **AED Recording**


AED 12:38hr First Shock 12:39hr





2<sup>nd</sup> Shock 12:41hr

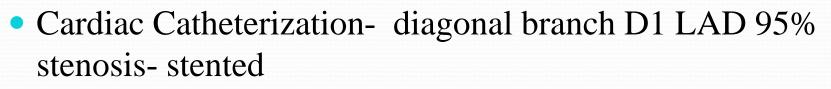
don't touch patient





### Progress

- Paramedics arrived after 11 mins. GCS 3/15, initial rhythm sinus with good BP.
- Arrived at ED 13:20hr- BP 121/56, HR 78/min
- Started on Hypothermia protocol
- CT Brain normal, loaded with Dual Antiplatelet Therapy, sent for cardiac catheterization



- Regained consciousness day 2, had retrograde amnesia. MRI/MRA brain normal, memory returned.
- Echo and MRI showed asymmetrical hypertrophic cardiomyopathy, no LVOT obstruction. Focal myocardial fibrosis. AICD inserted
- Went back to Hawaii well.

## **Story from the Survivor**

One year later...